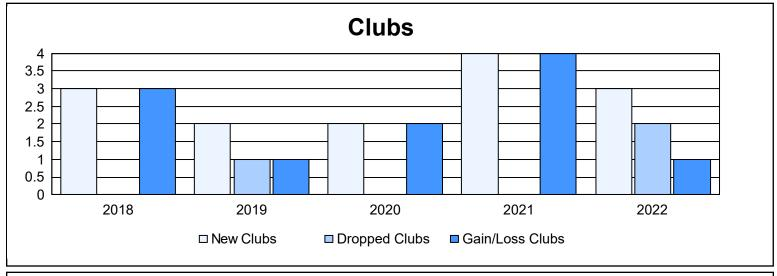
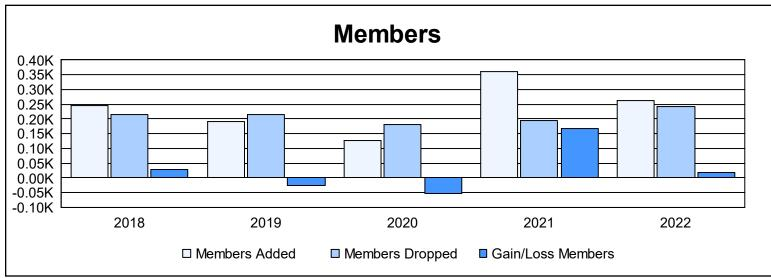
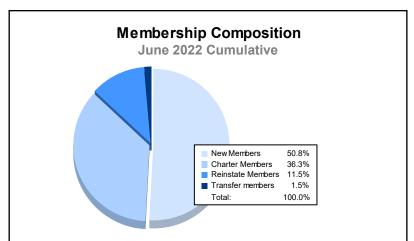
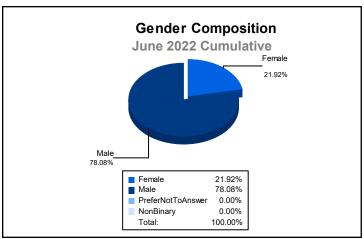
District 403 A4 As of June 2022 Cumulative

Year	New Clubs	Dropped Clubs	Gain/ Loss Clubs	New Members	Charter Members	Reinstate Members	Transfer Members	Total Member Added	Total Members Dropped	Gain/ Loss Members
2017-2018	3	0	3	148	82	9	5	244	214	30
2018-2019	2	1	1	123	59	7	1	190	216	-26
2019-2020	2	0	2	64	50	8	4	126	180	-54
2020-2021	4	0	4	217	122	22	1	362	193	169
2021-2022	3	2	1	133	95	30	4	262	243	19
Average	3	1	2	137	82	15	3	237	209	28









MBR0065 Page 2 of 2 3/8/2023 9:28:24AM